#### Office of Institutional Research

### Fall 2017 - Student Evaluation of Teaching

#### **Overview**

-The following are the value labels for the aggregated results pertaining to each question:

### **Value Labels**

### **Question 1.1 – Course Pace**

- 5 Very Fast
- 4 Fast
- 3 Just about right
- 2 Slow
- 1 Very slow

### **Questions 1.2 - 1.12**

- 5 Strongly Agree
- 4 Agree
- 3 Somewhat Agree
- 2 Disagree
- 1 Strongly Disagree

## **Question 1.13 – Professor's Teaching**

- 5 Excellent
- 4 **–** Good
- 3 Fair
- 2 Poor
- 1 Very poor

For any questions related to the evaluations, please contact:

Office of Institutional Research 718-990-1869 ir@stjohns.edu

Strongly Disagree

av.=4.37 dev.=0.93

## Fall 2017 - GR College of Professional Studies (51%)

No. of responses = 310

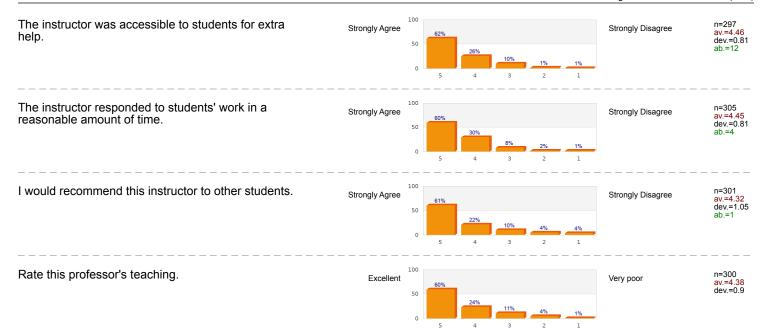


### Survey Results Student Evaluation of Teaching Rate the pace at which the course material was n=301 Very fast Very slow av.=3.26 dev.=0.69 taught. The course goals and grading procedures were clear. n=308 Strongly Disagree Strongly Agree av.=4.27 dev.=0.89 n=305 av.=4.33 dev.=0.83 ab.=4 Tests, papers, and/or other assignments were graded Strongly Agree Strongly Disagree fairly. This course increased my understanding of the n=308 Strongly Agree Strongly Disagree av.=4.34 dev.=0.94 subject matter. n=308 av.=4.36 dev.=0.89 ab.=1 This course increased my ability to think critically. Strongly Disagree Strongly Agree 100 n=307 av.=4.25 dev.=0.95 Lectures and other class activities were well Strongly Agree Strongly Disagree organized. The instructor's presentations were clear and n=305 Strongly Agree Strongly Disagree understandable. The instructor conveyed interest and enthusiasm in n=308 Strongly Disagree Strongly Agree av.=4.52 dev.=0.81 ab.=1 the subject matter.

Strongly Agree

The instructor satisfactorily answered students'

questions.



# Profile

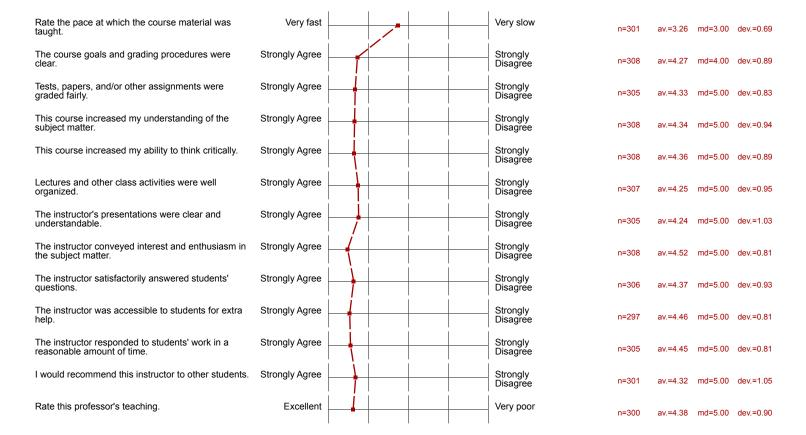
\_\_\_\_\_

Compilation:

Fall 2017 - GR College of Professional Studies (51%)

Values used in the profile line: Mean

#### Student Evaluation of Teaching



# Profile

\_\_\_\_\_

Compilation: Fall 2017 - GR College of Professional Studies (51%)

Comparative line:

Compilation: Fall 2017 - GR St. John's University (60%)

Values used in the profile line: Mean

#### Student Evaluation of Teaching

Rate the pace at which the course material was taught.

The course goals and grading procedures were clear.

Tests, papers, and/or other assignments were graded fairly.

This course increased my understanding of the subject matter.

This course increased my ability to think critically.

Lectures and other class activities were well organized.

The instructor's presentations were clear and understandable.

The instructor conveyed interest and enthusiasm in the subject matter.


The instructor satisfactorily answered students' questions.

The instructor was accessible to students for extra help.

The instructor responded to students' work in a reasonable amount of time.

I would recommend this instructor to other students.

Rate this professor's teaching.



n=301	av.=3.26	md=3.00	dev.=0.69
n=3765	av.=3.23	md=3.00	dev.=0.71
n=308	av.=4.27	md=4.00	dev.=0.89
n=3785	av.=4.19	md=4.00	dev.=0.98
n=305	av.=4.33	md=5.00	dev.=0.83
n=3659	av.=4.33	md=5.00	dev.=0.86
n=308	av.=4.34	md=5.00	dev.=0.94
n=3793	av.=4.30	md=5.00	dev.=0.93
n=308	av.=4.36	md=5.00	dev.=0.89
n=3777	av.=4.22	md=5.00	dev.=0.98
n=307	av.=4.25	md=5.00	dev.=0.95
n=3779	av.=4.17	md=4.00	dev.=1.04
n=305	av.=4.24	md=5.00	dev.=1.03
n=3747	av.=4.21	md=5.00	dev.=1.00
n=308	av.=4.52	md=5.00	dev.=0.81
n=3781	av.=4.52	md=5.00	dev.=0.78
n=306	av.=4.37	md=5.00	dev.=0.93
n=3781	av.=4.37	md=5.00	dev.=0.89
n=297	av.=4.46	md=5.00	dev.=0.81
n=3580	av.=4.43	md=5.00	dev.=0.85
n=305	av.=4.45	md=5.00	dev.=0.81
n=3721	av.=4.36	md=5.00	dev.=0.92
n=301	av.=4.32	md=5.00	dev.=1.05
n=3717	av.=4.31	md=5.00	dev.=1.02
n=300	av.=4.38	md=5.00	dev.=0.90
n=3754	av.=4.36	md=5.00	dev.=0.91