Office of Institutional Research

Fall 2017 - Student Evaluation of Teaching

Overview

-The following are the value labels for the aggregated results pertaining to each question:

Value Labels

Question 1.1 – Course Pace

- 5 Very Fast
- 4 Fast
- 3 Just about right
- 2 Slow
- 1 Very slow

Questions 1.2 - 1.12

- 5 Strongly Agree
- 4 Agree
- 3 Somewhat Agree
- 2 Disagree
- 1 Strongly Disagree

Question 1.13 – Professor's Teaching

- 5 Excellent
- 4 **–** Good
- 3 Fair
- 2 Poor
- 1 Very poor

For any questions related to the evaluations, please contact:

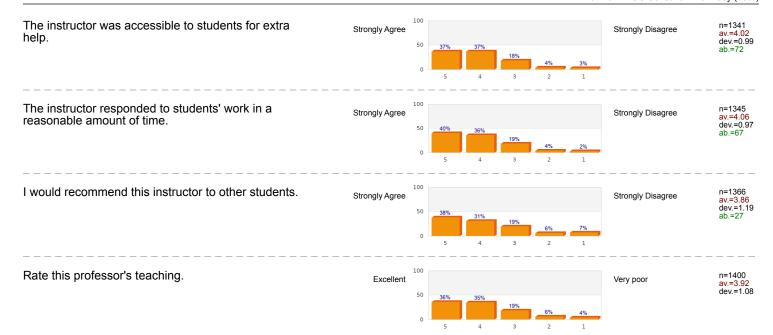
Office of Institutional Research 718-990-1869 ir@stjohns.edu

Fall 2017 - UG School of Pharmacy (48%)

No. of responses = 1441



Survey Results Student Evaluation of Teaching Rate the pace at which the course material was n=1402 Very fast Very slow taught. The course goals and grading procedures were clear. n=1405 Strongly Disagree Strongly Agree av.=4.02 dev.=0.99 ab.=13 100 n=1382 av.=3.95 dev.=1.05 Tests, papers, and/or other assignments were graded Strongly Agree Strongly Disagree fairly. This course increased my understanding of the n=1403 Strongly Agree Strongly Disagree av.=3.94 dev.=1.06 ab.=13 subject matter. This course increased my ability to think critically. n=1364 Strongly Disagree Strongly Agree av.=3.8 dev.=1.12 ab.=52 100 n=1392 av.=3.84 dev.=1.12 Lectures and other class activities were well Strongly Agree Strongly Disagree organized. The instructor's presentations were clear and n=1387 Strongly Agree Strongly Disagree av.=3.82 dev.=1.13 ab.=22 understandable. The instructor conveyed interest and enthusiasm in n=1389 Strongly Disagree Strongly Agree av.=4.17 dev.=0.97 ab.=23 the subject matter. 100 The instructor satisfactorily answered students' n=1396 Strongly Agree Strongly Disagree av.=3.95 dev.=1.08 ab.=17 questions.



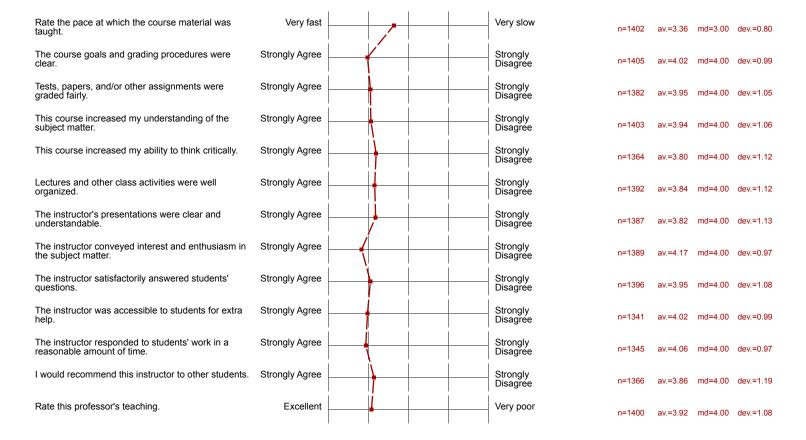
Profile

Compilation:

Fall 2017 - UG School of Pharmacy (48%)

Values used in the profile line: Mean

Student Evaluation of Teaching



Profile

Compilation: Fall 2017 - UG School of Pharmacy (48%)

Comparative line:

Compilation: Fall 2017 - UG St. John's University (54%)

Values used in the profile line: Mean

Student Evaluation of Teaching

Rate the pace at which the course material was

taught.

The course goals and grading procedures were clear.

Strong clear.

Tests, papers, and/or other assignments were graded fairly.

This course increased my understanding of the subject matter.

This course increased my ability to think critically.

Lectures and other class activities were well organized.

The instructor's presentations were clear and understandable.

The instructor conveyed interest and enthusiasm in the subject matter.


The instructor satisfactorily answered students' questions.

The instructor was accessible to students for extra help.

The instructor responded to students' work in a reasonable amount of time.

I would recommend this instructor to other students.

Rate this professor's teaching.



n=1402	av.=3.36	md=3.00	dev.=0.80
n=30306	av.=3.31	md=3.00	dev.=0.77
n=1405	av.=4.02	md=4.00	dev.=0.99
n=30491	av.=4.10	md=4.00	dev.=1.04
n=1382	av.=3.95	md=4.00	dev.=1.05
n=30290	av.=4.16	md=4.00	dev.=1.01
n=1403	av.=3.94	md=4.00	dev.=1.06
n=30431	av.=4.08	md=4.00	dev.=1.09
n=1364	av.=3.80	md=4.00	dev.=1.12
n=30162	av.=3.98	md=4.00	dev.=1.11
n=1392	av.=3.84	md=4.00	dev.=1.12
n=30398	av.=4.03	md=4.00	dev.=1.12
n=1387	av.=3.82	md=4.00	dev.=1.13
n=30303	av.=4.01	md=4.00	dev.=1.14
n=1389	av.=4.17	md=4.00	dev.=0.97
n=30448	av.=4.34	md=5.00	dev.=0.96
n=1396	av.=3.95	md=4.00	dev.=1.08
n=30414	av.=4.16	md=5.00	dev.=1.07
n=1341	av.=4.02	md=4.00	dev.=0.99
n=29101	av.=4.15	md=4.00	dev.=1.03
n=1345	av.=4.06	md=4.00	dev.=0.97
n=29874	av.=4.21	md=4.00	dev.=0.99
n=1366	av.=3.86	md=4.00	dev.=1.19
n=29983	av.=4.07	md=5.00	dev.=1.19
n=1400	av.=3.92	md=4.00	dev.=1.08
n=30290	av.=4.14	md=4.00	dev.=1.06