Office of Institutional Research

Fall 2017 - Student Evaluation of Teaching

Overview

-The following are the value labels for the aggregated results pertaining to each question:

Value Labels

Question 1.1 – Course Pace

- 5 Very Fast
- 4 Fast
- 3 Just about right
- 2 Slow
- 1 Very slow

Questions 1.2 - 1.12

- 5 Strongly Agree
- 4 Agree
- 3 Somewhat Agree
- 2 Disagree
- 1 Strongly Disagree

Question 1.13 – Professor's Teaching

- 5 Excellent
- 4 **–** Good
- 3 Fair
- 2 Poor
- 1 Very poor

For any questions related to the evaluations, please contact:

Office of Institutional Research 718-990-1869 ir@stjohns.edu

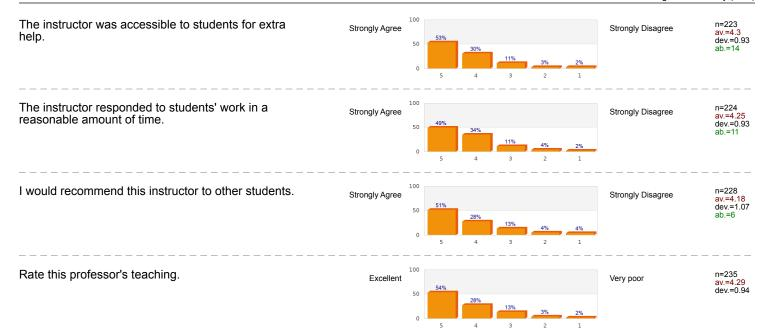
Fall 2017 - GR College of Pharmacy (63%)

No. of responses = 238



Survey Results






Profile

Compilation:

Fall 2017 - GR College of Pharmacy (63%)

Values used in the profile line: Mean

Student Evaluation of Teaching



Profile

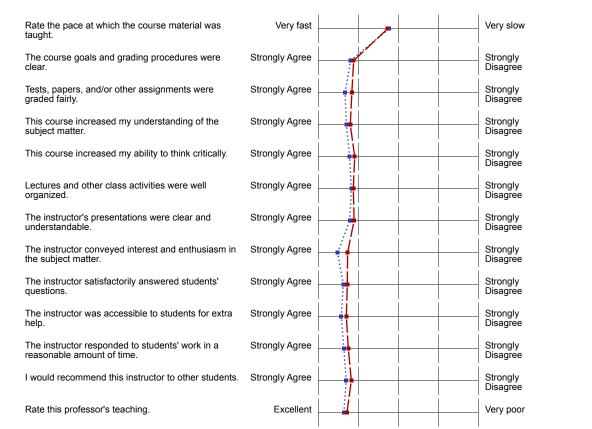
Compilation: Fall 2017 - GR College of Pharmacy (63%)

Comparative line:

Compilation: Fall 2017 - GR St. John's University (60%)

Values used in the profile line: Mean

Student Evaluation of Teaching



n=234	av.=3.26	md=3.00	dev.=0.63
n=3765	av.=3.23	md=3.00	dev.=0.71
n=231	av.=4.12	md=4.00	dev.=0.93
n=3785	av.=4.19	md=4.00	dev.=0.98
n=222	av.=4.16	md=4.00	dev.=0.93
n=3659	av.=4.33	md=5.00	dev.=0.86
n=234	av.=4.20	md=4.00	dev.=0.92
n=3793	av.=4.30	md=5.00	dev.=0.93
n=231	av.=4.09	md=4.00	dev.=1.07
n=3777	av.=4.22	md=5.00	dev.=0.98
n=231	av.=4.13	md=4.00	dev.=0.99
n=3779	av.=4.17	md=4.00	dev.=1.04
n=227	av.=4.11	md=4.00	dev.=0.96
n=3747	av.=4.21	md=5.00	dev.=1.00
n=231	av.=4.27	md=5.00	dev.=0.91
n=3781	av.=4.52	md=5.00	dev.=0.78
n=232	av.=4.28	md=4.00	dev.=0.88
n=3781	av.=4.37	md=5.00	dev.=0.89
n=223	av.=4.30	md=5.00	dev.=0.93
n=3580	av.=4.43	md=5.00	dev.=0.85
n=224	av.=4.25	md=4.00	dev.=0.93
n=3721	av.=4.36	md=5.00	dev.=0.92
n=228	av.=4.18	md=5.00	dev.=1.07
n=3717	av.=4.31	md=5.00	dev.=1.02
n=235	av.=4.29	md=5.00	dev.=0.94
n=3754	av.=4.36	md=5.00	dev.=0.91